LIKHITHA INFRASTRUCTURE LIMITED CIN : L45200TG1998PLC029911

Date: November 17, 2022.

To Corporate Relationship Department, **BSE Limited**, Phiroze Jeejeebhoy Towers, Dalal Street, Fort, Mumbai-400 001 <u>Scrip Code: 543240</u> To National Stock Exchange of India Limited, Exchange Plaza, 5th Floor, Plot No. C/1, G Block, Bandra Kurla Complex, Bandra (E) Mumbai-400 051 Scrip Symbol: LIKHITHA

Dear Sir/Madam,

Sub: Investor presentation Ref: Intimation U/R 30 SEBI (Listing Obligation and Disclosure Requirements) Regulations, 2015.

With reference to the subject cited above, we hereby forward the Investor Presentation made by the Company to a group of investors today.

This is for your information and records.

Thanking you,

for Likhitha Infrastructure Limited



Likhitha Gaddipati Whole Time Director and Chief Financial Officer DIN: 07341087





www.likhitha.co.in

LIKHITHA INFRASTRUCTURE LIMITED

CELEBRATING 25^{th} year



SPECIALIZED IN LAYING OF CROSS COUNTRY & CITY GAS DISTRIBUTION PIPELINE NETWORK FOR OIL & GAS ALONG WITH CONSTRUCTION OF ASSOCIATED FACILITIES

Safe Harbor Statement

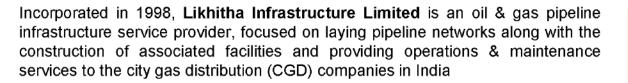
This presentation has been prepared by the Company based on information and data which the Company considers reliable, but the Company makes no representation or warranty, express or implied, whatsoever, and no reliance shall be placed on the truth, accuracy, completeness, fairness and reasonableness of the contents of this presentation. This presentation may not be all inclusive and may not contain all of the information that you may consider material. Any liability in respect of the contents of, or any omission from, this presentation is expressly excluded

Materials and information provided in this presentation may contain 'forward-looking statements'. These statements are based on current expectations, forecasts and assumptions that are subject to risks and uncertainties which could cause actual outcomes and results to differ materially from these statements

Such statements may be subject to a number of risks, uncertainties and other important factors, such as but not limited to (a) competitive pressures; (b) legislative and regulatory developments; (c) global, macroeconomic and political trends; (d) fluctuations in currency exchange rates and general Financial market conditions; (e) delay or inability in obtaining approvals from authorities; (f) technical developments; (g) litigation; (h) adverse publicity and news coverage, which could cause actual developments and results to differ materially from the statements made in this presentation

The Company undertakes no obligation to update or revise any forward-looking statements whether as a result of new information, future events or otherwise

Overview



Has successfully laid over **1500 km** of steel pipelines and over **1500 km** of MDPE of oil & gas pipelines in the past years

Additionally, the company is laying approximately **1000 km** of oil & gas pipelines for the ongoing projects

Executed the First Trans-National cross-country pipeline of South-East Asia connecting India to Nepal in the year 2019, for the supply of petroleum products

A strong client base consisting of leading gas distribution companies in India, including both the private & public players

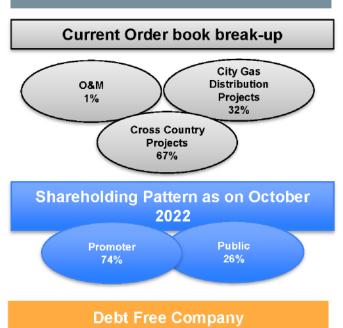
ISO 9001:2015 certified company for specialization in the field of Design, Construction of Cross-country pipelines, City Gas Pipelines, and associated facilities.

Excellent track record of timely execution of projects in all business areas with quality & client satisfaction



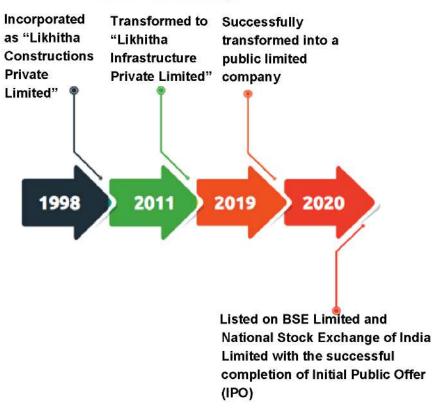
Listed on BSE & NSE in 2020

Order book as of October 2022 is Rs 1,457 Crores

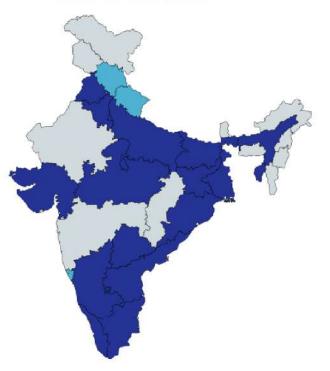




Our Journey



Our Presence



Presence in 17 states and 2 Union Territories





All valuation ratios are as per latest financials, market capitalization and on a consolidated basis

Financial Summary



FY 2022

	(Rs. in Cr	ores)		FY
Particulars (Consolidated)	FY 2021 FY	2022		
Equity Capital	20	20	Revenue Growth 3	5%
Other Equity	134	173		
Net worth	153	193		
Long Term Borrowings	-	-	58%	EBITDA Growth
Short Term Borrowings	-	-	50 /	
Total Income	193	261		00/
EBITDA	41	66	PBT Growth 6	0%
PBT	38	61		
PAT	29	46		
			59%) 🗧 PAT Growth
Inventories and WIP	23	47		
Debtors	39	68		
EBITDA Margin		РВТ Ма	rgin	PAT Margin
22%			24%	18%
22.70	20%	_	_	15%
FY 2021 FY 2022	FY 2021	1	FY 2022 F	Y 2021 FY 2022

Profit and Loss



	Standalo	ne			Consolid	ated		
Particulars (Rs in Crores)	FY 2021	FY 2022	Qtr Jun 2022	Qtr Sep 2022	FY 2021	FY 2022	Qtr Jun 2022	Qtr Sep 2022
Income								
Revenue from Operations	190.62	257.14	79.70	81.31	190.62	257.21	81.33	82.96
Other Income	2.32	3.56	1.87	2.06	2.32	3.56	0.64	1.28
Total Income	192.94	260.70	81.57	83.37	192.94	260.77	81.98	84.24
Expenses								
Raw Materials Consumed	34.65	51.4 1	12.89	17.54	34.65	51.71	14.47	18.09
Construction Expenses	78.02	125.79	40.87	46.14	78.02	125.79	41.02	46.16
Changes in WIP	2.24	-20.82	-2.42	-10.77	2.24	-23.47	-4.87	-11.61
Employee Benefits	30.73	31.17	7.74	7.71	30.73	32.55	8.38	8.29
Finance Cost	0.67	0.53	0.16	0.20	0.67	0.53	0.16	0.20
Depreciations	2.46	3.69	0.93	1.03	2.46	3.69	0.93	1.03
Other Expenses	5.79	8.45	2.99	2.43	5.79	8.49	3.36	2.31
Total Expenses	154.56	200.22	63.15	64.29	154.56	199.29	63.44	64.48
EBITDA	41.50	64.69	19.51	20.31	41.50	65.70	19.63	21.00
PBT	38.37	60.47	18.42	19.08	38.37	61.48	18.54	19.77
PAT	28.99	45.47	13.91	14.40	28.99	46.12	13.57	14.58
EBITDA Margin	21.77%	25.16%	24.47%	24.98%	21.77%	25.54%	24.13%	25.31%
PBT Margin	20.13%	23.52%	23.11%	23.46%	20.13%	23.90%	22.79%	23.82%
PAT Margin	15.21%	17.68%	17. 46 %	17.72%	15.21%	17.93%	16.68%	17.57%

ROCE (TTM) – 37.59%

ROE (TTM) – 27.61%

Balance Sheet and Cash Flow



Standalone			
Particulars (In Crores)	FY 2021	FY 2022	Half year ended Sep 2022
Equity and Liabilities			
Equity	19.73	19.73	19.73
Reserves	133.68	172.36	198.71
Total Networth	153.40	192.09	218.44
Long Term Borrowings	-	-	-
Short Term Borrowings	-	-	-
Provisions	0.19	0.26	0.26
Trade Payables	2.25	10.04	8.98
Other Current Liabilities	12.91	11.88	9.85
Current Tax Liability	0.01	1.00	-
Total Liabilities	168.76	215.28	237.52
Total Assets			
Non-Current Assets	14.85	29.25	26.52
Property, Plant & Equipment	9.37	15.98	14.79
Investment Property	2.29	2.22	2.20
Intangible Assets	0.03	0.02	0.02
Investments	0.02	0.02	0.01
Loans and Advances	2.84	2.73	2.77
Other Financial Assets	-	7.83	6.22
Other Non-Current Assets	0.31	0.45	0.51
Current Assets	153.92	186.02	211.00
Inventories & WIP	22.51	43.96	56.66
Investments	55.75	39.40	49.73
Trade Receivables	38.84	67.78	69.23
Cash and Bank	17.55	22.52	20.44
Other Financial Assets	16.70	7.47	8.77
Other Current Assets	2.57	4.89	6.18
Total Assets	168.77	215.28	237.52

CASH FLOW			
Operating Activities	0.81	2.91	7.79
Investing Activities	-50.39	9.39	-7.54
Financing Activities	53.23	-7.32	-2.33
Net Cash Flow	3.65	4.98	-2.08

Consolidated			
Particulars (In Crores)	FY 2021	FY 2022	Half year ended Sep 2022
Equity and Liabilities			
Equity	19.73	19.73	19.73
Reserves	133.68	173.02	199.22
Total Networth	153.40	192.74	218.94
Long Term Borrowings	-	-	-
Short Term Borrowings	-	-	-
Provisions	0.19	0.22	0.22
Trade Payables	2.25	10.18	9.33
Other Current Liabilities	12.91	12.05	9.35
Current Tax Liability	0.01	1.18	0.04
Total Liabilities	168.76	216.37	237.87
Total Assets			
Non-Current Assets	14.85	29.25	26.52
Property, Plant & Equipment	9.37	15.98	14.79
Investment Property	2.29	2.22	2.20
Intangible Assets	0.03	0.02	0.02
Investments	0.02	0.02	0.01
Loans and Advances	2.84	2.73	2.78
Other Financial Assets	-	7.83	6.22
Other Non-Current Assets	0.31	0.45	0.51
Current Assets	153.92	187.11	211.35
Inventories & WIP	22.51	46.61	62.60
Investments	55.75	39.23	47.55
Trade Receivables	38.84	67.63	69.35
Cash and Bank	17.55	22.90	21.21
Other Financial Assets	16.70	7.47	8.77
Other Current Assets	2.57	3.27	1.86
Total Assets	168.77	216.37	237.87
CASH FLOW			

CASH FLOW			
Operating Activities	0.81	3.11	8.18
Investing Activities	-50.39	9.57	-7.54
Financing Activities	53.23	-7.32	-2.33
Net Cash Flow	3.65	5.36	-1.69



Cross- Country Pipeline Projects (CCP)	 Laying of Carbon Steel Pipeline Construction of Civil works Fire & Gas Detection works 	 Mechanical Piping Work Electrical, Instrumentation & Telecom Works
City Gas Distribution (CGD) Projects	1) Steel Pipeline 3) LMC Connectivity	2) MDPE Pipeline 4) CNG Stations
Operation & Maintenance (O&M) Services	1) Manpower Supply	2) Emergency Repair & Maintenance works

SWOT Analysis

Strengths	Weakness	Opportunities	Threats
 High Revenue and Profit Growth with High Return on Capital Deployed (ROCE) and Low PE ratio 	 Fluctuating raw material and commodity costs 	 Expansion of the business based on new Government initiatives. Potential global expansion of 	 Increase in competitive bids for procuring the projects. Any future COVID lock-down extensions would affect the
 Growth in Net Profit with increasing Profit Margin (QoQ) 		the company	work deliverables
3. Company with No Debt			
4. Annual Net Profits improving for last 2 years			
5. Book Value per share Improving for last 2 years			
6. Company with Zero Promoter Pledge			









Mr. Srinivasa Rao is the Managing Director and founder of the company. He has vast technical experience of over three decades in the Oil & Gas Infrastructure business and is the guiding force behind the successful execution of our business strategies over the years. Our Company has grown during the past under his leadership and guidance. He has exposure in all business verticals and is engaged in supervision & conduct of the business of the Company, along with a team of senior management personnel, who assist him in carrying out his activities, subject to the overall supervision & control of the Board of Directors. The meteoric rise of this Company and its success is hugely attributed to him

Mr. Sivasankara Parameswara Kurup Pillai is the Chairman and Independent Director of the Company. He has more than 40 years of experience in the relevant field and is a pioneer in oil and gas pipeline projects in India. He has worked/associated with several organizations in the relevant field. He has the experience of executing many projects in different parts of India and abroad. As an Independent Director and Chairman of the company, he monitors the techno-commercial aspects of our operations and the expansion of the company's capabilities.

Mr. Sudhanshu Shekhar is the Chief Executive Officer of the Company. He is our established pipeliner with over 20 years of experience in the oil and gas industry. He has a proven record of successful completion of various projects working with various Domestic and International companies in India and abroad. He assists the Management Team in executing the Projects and is involved in decision-making regarding project initiation / execution

Leadership







Mrs. Likhitha Gaddipati is the Chief Financial Officer and Director of our Company. She completed a Bachelor of Technology in Computer Science and Engineering from SRM University, Tamil Nadu, India, and a Master's in Information Technology and Management from Illinois Institute of Technology, Chicago, Illinois, USA. Mrs. Likhitha Gaddipati has vast experience in finance and project management.

Mr. Pranab Chakraborty is the Vice President of the Company. He is our veteran with more than 35 years of experience in the relevant field and manages the engineering and execution of projects undertaken by LIL and has experience in executing various projects across India. He is responsible for the client relationship with all the projects he supervises and solves any issues. He has worked/associated with prestigious organizations in the relevant field. As a Vice President of the company, he leads a group of project managers and construction managers and is reputed for taking instant decisions to protect against any delays in projects. After evaluating the project's performance periodically, he strategizes further plans to be implemented.



Mr. Dheerajram Chandra is the General Manager, Operations of our Company. He completed a Bachelor of Technology in Computer Science and Engineering from VIT University, Tamil Nadu, India, and a Master's in Computer science and Management from the USA. Mr. Dheerajram has worked with various companies in the USA, and he is experienced in the development and management of projects. He is currently looking after operations and is responsible for project initiation/ execution/ completion.





Thank YOU!

